

Can I improve my speech writing and public speaking?



Resilience



You should structure your speech into these 5 sections:

Two Minute Speech

Introduction:

This needs to establish the point of view you will be arguing, and how passionately you feel about it.

First point:

This should be an idea that supports your viewpoint, with an explanation as to why.

Second point:

This should be a second idea that supports your viewpoint, with an explanation as to why.

Anecdote:

This should be a "real" story, ideally from within your community, which supports your viewpoint.

Conclusion:

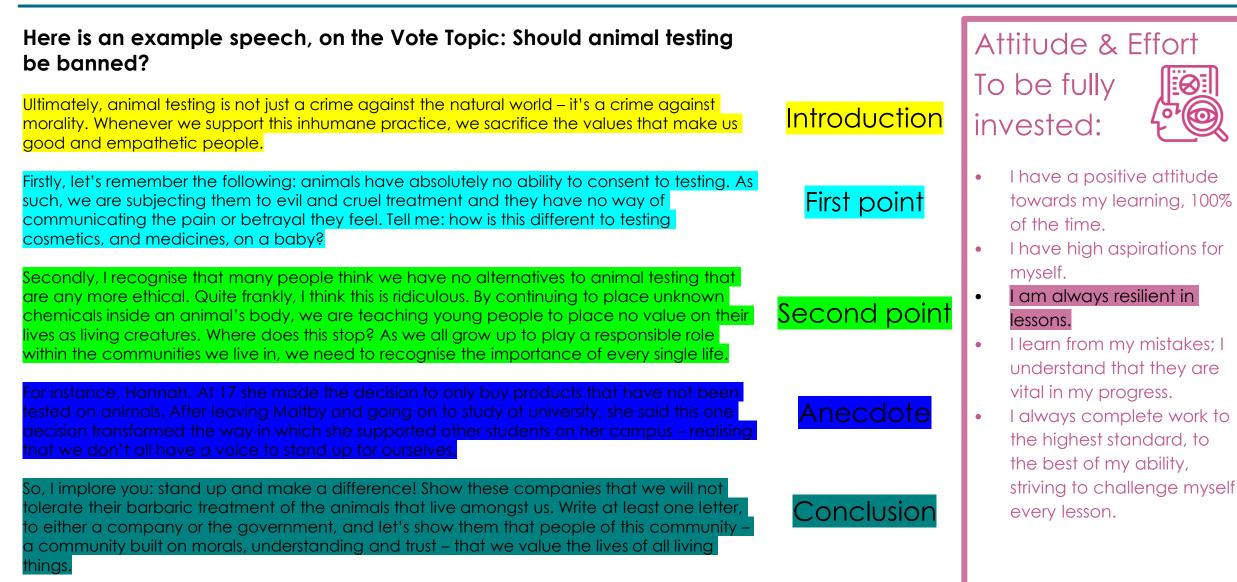
This should be a 'call to arms': what do you want your listeners to do, and how should they action this change?





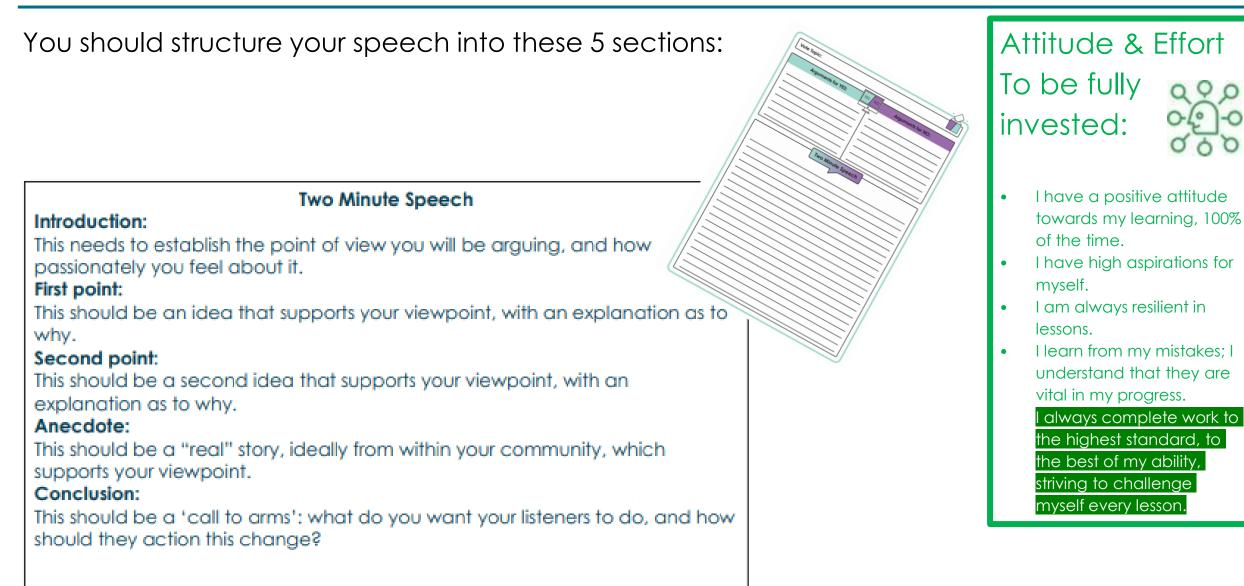
- I have a positive attitude towards my learning, 100% of the time.
- I have high aspirations for myself.
- I am always resilient in lessons.
- I learn from my mistakes; I understand that they are vital in my progress.
- I always complete work to the highest standard, to the best of my ability, striving to challenge myself every lesson.





Thank you.







Choose one area of your public speaking to work on this week:

 Top Tips – Delivery

 Voice - Work on your vocal variety, pace of speaking and use of pauses.

 Body language - Check your eye contact, your use of gestures and how you are standing.

 Clarity – Are you clear about the purpose of your speech? Does the speech inspire, amuse or inform?

 Be yourself – Retain your voice, your passion, your sense of humour and your convictions

Be yourself – Retain your voice, your passion, your sense of humour and your convictions throughout. Be yourself and be real.

Tone – Consider the way you speak to your audience and how you want to get your message across. Your tone can affect how people perceive you and their willingness to listen.

Projection – Make sure your voice is loud, clear and confident. Don't underestimate the power that projecting your voice has on commanding your audience's attention.
 Gestures – Be animated during your speech. Gestures can add a layer of meaning and expression to your ideas, and really emphasise your overall thoughts and feelings.
 Pace – The speed at which you speak must be varied. By speaking quickly, you can indicate urgency or danger. By speaking slowly, you can indicate tension, finality or fear.
 Eye contact – Eye contact with your audience is of great importance. Your audience should feel like you are speaking directly to them. Your words become more personal and meaningful.

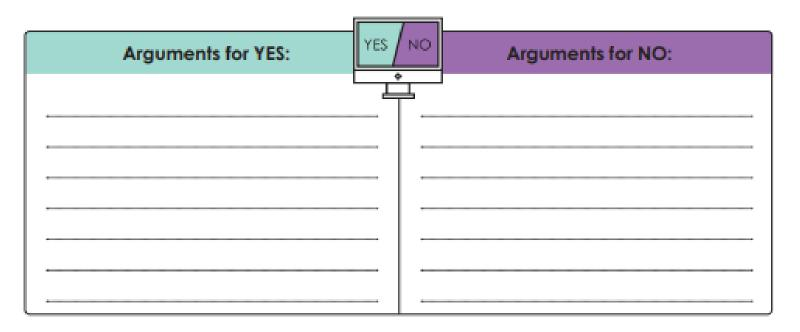
Oracy To be fully invested:



- l articulate myself confidently.
- I actively take on any of the 6 Oracy roles during discussions, debates and when sharing ideas.
- I express my opinions and ideas, without needing the sentence stems provided.
- I work effectively in a variety of different Oracy groupings.
- I always listen carefully to my peers and build on their ideas.
- I apply accurate, subjectspecific vocabulary in my contributions.



Now, everyone should cast their vote for one side of this week's argument or the other.





•



- I have a positive attitude towards my learning, 100% of the time.
- I have high aspirations for • myself.
- I am always resilient in • lessons.
- I learn from my mistakes; I • understand that they are vital in my progress.
- I always complete work to • the highest standard, to the best of my ability, striving to challenge myself every lesson.